NZBridge

BEGINNERS' LESSONS Welcome

Teacher: Mike Dunn Telephone: 0212461907 Email: bridgeteacher365@gmail.com

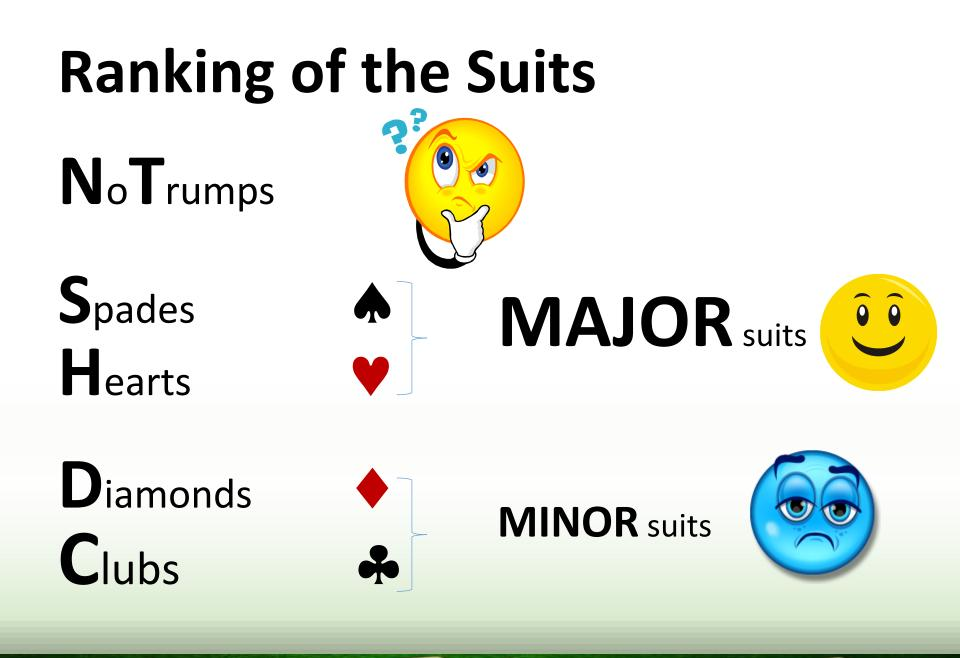
© Copyright Reserved New Zealand Bridge Inc. 2015

Prepared by Amanda Smith

Lesson Two

1-Level Opening Bids





Finding a Fit



- •A Fit is 8+ cards in one suit
- •If there is a fit in a major this will be the

trump suit

•If there is no fit, then choose NoTrumps

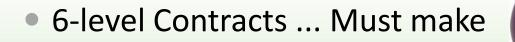


Levels of Bidding

- The number of tricks you must make to get a score = 6 + the level bid
 - 1-level contracts … Must make 6 + 1 = 7 tricks
 - 2-level contracts … Must make 6 + 2 = 8 tricks
 - 3-level Contracts ... Must make 6 + 3 = 9 tricks

etc

• 4-level Contracts ... Must make





tricks?

tricks?



The Auction

Every suit has a ranking order



Each bid must be higher than the previous bid

1+	1 ♦	1 🗸	1 🔺	1NT
2 ♣	2 ♦	2 🗸	2 🔶	2NT
3 ♣	3 ♦	3 🗸	3 🔺	3NT
4♣	4 🔶	4♥	4 🛧	4NT



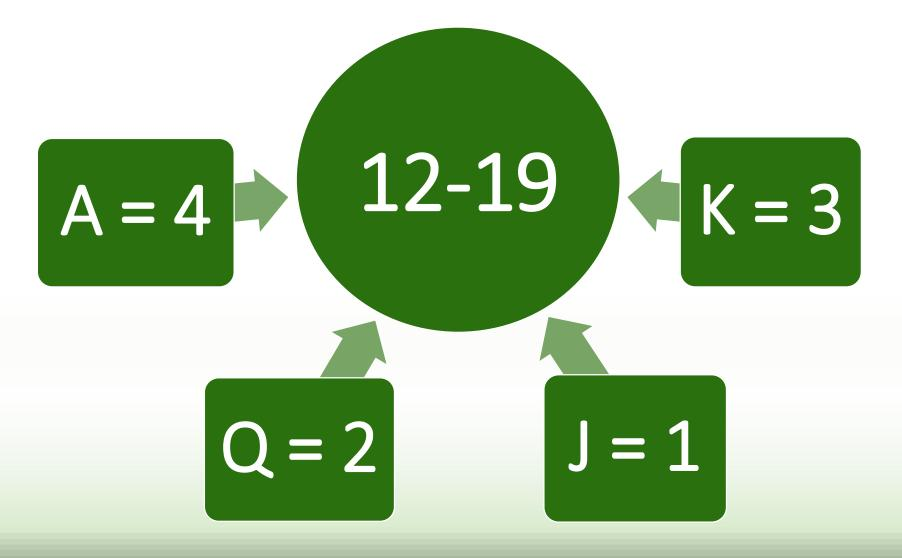
- The first person to bid is the Opener
- Opener's partner is the Responder

Basic Rules for Opening 1-suit

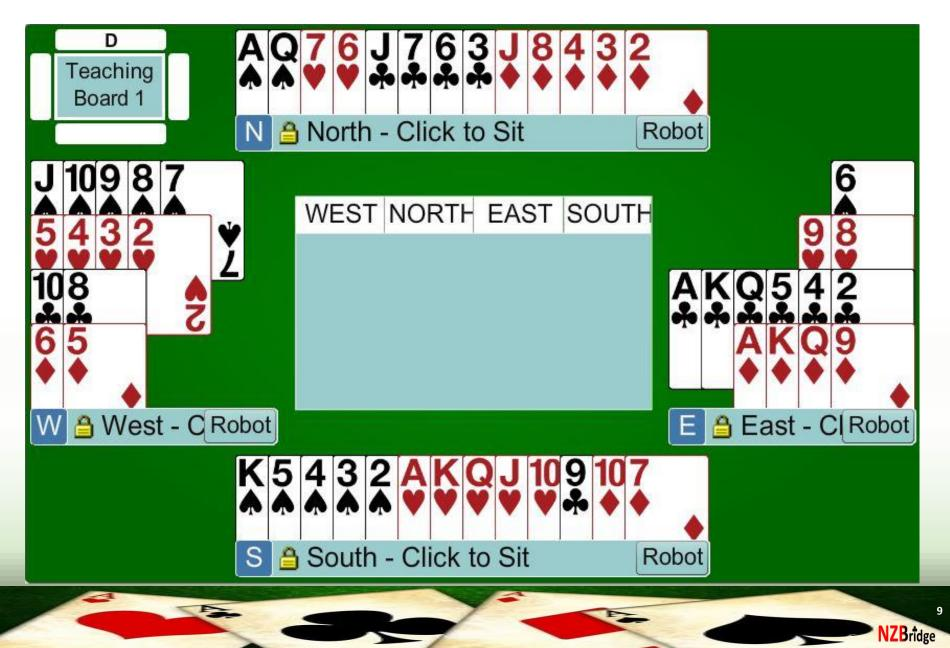
• You must have enough High Card Points



Basic Rules for Opening 1-suit



Which hand can open the bidding?



Which hand can open the bidding?



Opener's First Bid

	Points	Description
14	12 - 19	4 + clubs
1 🔶	12 – 19	4 + diamonds
1 🗸	12 – 19	4 + hearts
1	12 – 19	4 + spades
1NT	12 – 14	Balanced hand SPECIAL CASE

Rules for 1-level suit openings

• Bid your longest suit first



QJ105AK1054K992 A A A V V V V V A A A 9 4

Basic Rules for 1-level suit openings

•Bid your lower ranking 4-card suit first





Bridge

What do you open?

•Bid your higher ranking **5-card** suit first



Quiz ... what do you open?



Open 1 ... open your lower ranking 4-card suit first

15

Quiz ... what do you open?



Open 1 🖈

... open your higher ranking 5-card suit first

Further Bidding ... To come in more detail

- **Responder** needs 6 + points to bid ... ½ of what Opener needs
- Try to find a Fit as soon as possible
- There are 3 choices of level
 - Minimum (6 9)
 - Close to Game (10 − 12)
 - Enough for Game (13+)
- If there is NO fit, then bid notrumps
- To bid Game you need 25+ points between the two hands





Practice Online

- Go to www.skybridgeclub.com
- Follow the instructions in the Welcome Pack
- REMEMBER to change your bidding system
- Follow the notes to see what to bid (after the opening bid
- Play the hands ... these are the ones we have played tonight.
- You can play the hands as often as you want
- Practice playing the hands different ways to see what happens

Summary for 1-level suit openers

- •Open with 12-19 points
- •Bid your longest suit first
- If you have two 4-card suits bid the lower ranked suit first

12-19

- If you have two 5-card suits bid the higher ranked suit first
- Suit quality does not matter

Homework (sorry)



What do you open with the following hands?

BEGINNERS' LESSONS

Please contact me if you have any questions

NZBridge Teacher: Mike Dunn Telephone: 0212461907 Email: bridgeteacher365@gmail.com